# WALTER KNOLL



## THE FARNS. SIDEBOARD

## DESIGN: EOOS.

Doors

Base	steel with integrated height adjustment - powder coated matt black - powder coated matt bronze
Construction	<b>corpus</b> Upper- and lower panel: weight-optimized core

plate, veneered and oiled

## back panel

- wooden back panel, MDF, veneered and oiled
- oak burned, oiled .14vo
- Eiche geflammt, geölt .14vo
- nutwood with sapwood, oiled .99vo
- glass back panel, security glass transparent

#### glass side panel

security glass bronze with a soft mirror effect

#### inner panels

- MDF, with detachable mirrors on both sides (attached with magnets)
- mirror: bronze-colored
- every door can be rotated 180° (see drawing below versions)
- visible door fittings in powder-coated bronze matt

#### wooden doors

- MDF, veneered and oiled
- without handles, to be opened with touch function (not available for sideboards with corpus height 120 cm - 2710/2711)

#### glass doors

- security glass transparent

- with handles in steel powder-coated bronze matt

#### drawers

Accessories

drawers can be opened with a touch function, without handles

#### drawer dividers

position of the drawer divider can be changed with integrated magnets

leather insert for drawers and leather pads in leather Congress

#### glass support

in security glass bronze

#### glass insert

- U-shaped glass divider to be inserted into sideboards
- in security glass bronze

#### leather tray

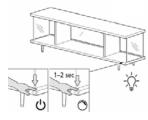
- in leather Saddle

#### **Optional elements**

#### light package

Optionally all sideboards can be equipped with a light package for internal illumination. Each consisting of two warm white LED stripes with diffuser cover. Those are flush mounted into the upper panel.

The light is operated by a switch (veneered invisibly) placed on top the lower panel in the front. The light is activated by touch. A longer contact dimms the light.



The quantity and positioning of the switch differs according to the version chosen: Sideboard 2 doors: one switch on the right, one switch on the left Sideboard 4 doors: one switch on the right, a motion detector behind the wooden doors Sideboard 8 doors: one switch on the right, one switch on the right of the middle Sideboard without door: one switch on the right

Please note that UL-certifications (North America) and PSE-certifications (Japan) are available for the light package.

#### cable management set

This set is optionally available for all sideboards with 4 doors (for a surcharge).

This set contains the vertical cable duct within the back panel of the sideboard as well as a coverage on top of the upper panel (cable outlet). In steel, powder-coated bronze matt. All elements of the cable management set are attached magnetically.

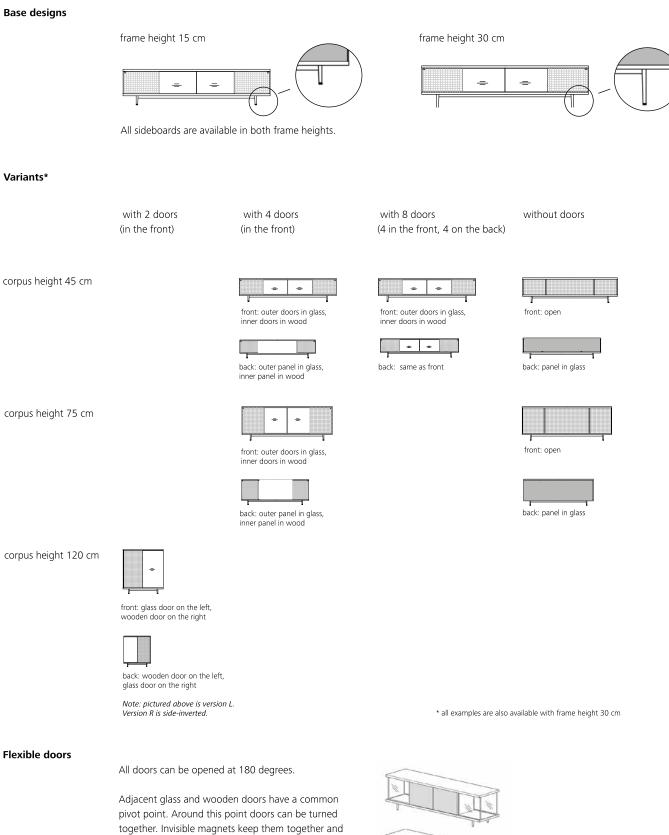
The set also includes the louvers in the lower panel for the ventilation of technical devices as well as a detachable cable tray underneath the sideboard.

cable outlet



### THE FARNS

#### **Base designs**



A door opened at 180° together with an adjacent door looks like ONE door. This is possible in both directions. This offers a variety of door combinations and positions.

also hold them in their final positions.

.



	-	÷	

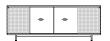
2700 in cm W 240 D 58 H 60

in inches W 941/2 D 223/4 H 231/2



**2701** W 240 D 58 H 75

W 941⁄2 D 223⁄4 H 291⁄2



**2702** W 240 D 58 H 90

W 94½ D 22¾ H 35½



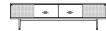
**2703** W 240 D 58 H 105

W 94½ D 22¾ H 41¼



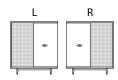
**2715** in cm W 240 D 58 H 60

in inches W 941/2 D 223/4 H 231/2



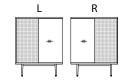
**2716** W 240 D 58 H 75

W 94½ D 22¾ H 29½



**2710** W 120 D 58 H 135

W 47¼ D 22¾ H 53¼



**2711** W 120 D 58 H 150

W 47¼ D 22¾ H 59



**2704** in cm W 240 D 58 H 60

in inches W 941/2 D 223/4 H 231/2



**2705** W 240 D 58 H 75

W 94½ D 22¾ H 29½



**2706** W 240 D 58 H 90

W 941/2 D 223/4 H 351/2



**2707** W 240 D 58 H 105

W 941/2 D 223/4 H 411/4

## THE FARNS

leather pad

**2721-1** W 57 D 46 H 0.6

W 221⁄2 D 18 H 1⁄4

**2721-2** W 60.5 D 46 H 0.6 W 23¾ D 18 H ¼

in cm in inches

leather tray

**2722** W 45.5 D 45.5 H 6

W 18 D 18 H 21⁄4

drawer insert



**2725-1** W 57 D 46 H 19

W 221/2 D 18 H 71/2



**2725-2** W 57 D 46 H 35

W 221/2 D 18 H 133/4



**2725-3** W 57 D 46 H 51

W 221/2 D 18 H 20

in cm

in inches

in cm

in inches



2726

leather inlay



**2720** in cm W 40 D 50 H 0.3

in inches W 15¾ D 19¾ H

glass insert



**2724-1** in cm W 57 D 46 H 12

in inches W 221/2 D 18 H 43/4



**2724-2** W 57 D 46 H 19

W 221/2 D 18 H 71/2



**2724-3** W 57 D 46 H 35

W 221/2 D 18 H 133/4

### THE FARNS

glass support



**2723-1** W 57 D 46 H 0.5

W 221/2 D 18 H 1/4

**2723-2** W 60.5 D 46 H 0.5 W 23¾ D 18 H ¼

in cm

in inches