## BuzziBreeze Product Specification Sheet

This document contains technical information about the BuzziBreeze



www.buzzi.space

PINA

W. W.M.

VIE SUBNO TANYI PA

TAR BURNER BALLER

1100

#### BuzziSpace loves to picnic.

BuzziSpace has always had a penchant for picnics, which is why it created the BuzziPicNic. This prizewinning indoor table has all the nostalgic design features of a traditional picnic table. Our love of outdoor living inspired our designers to create the BuzziBreeze. With this, BuzziSpace has answered the call for an outdoor workstation that captures the collaborative needs of the modern workplace. BuzziBreeze is constructed using a powder-coated metal frame, with either a weather-resistant hardwood top and seat, or a folded aluminium profile.

Design by Ronald Mattelé and BuzziSpace Design Studio

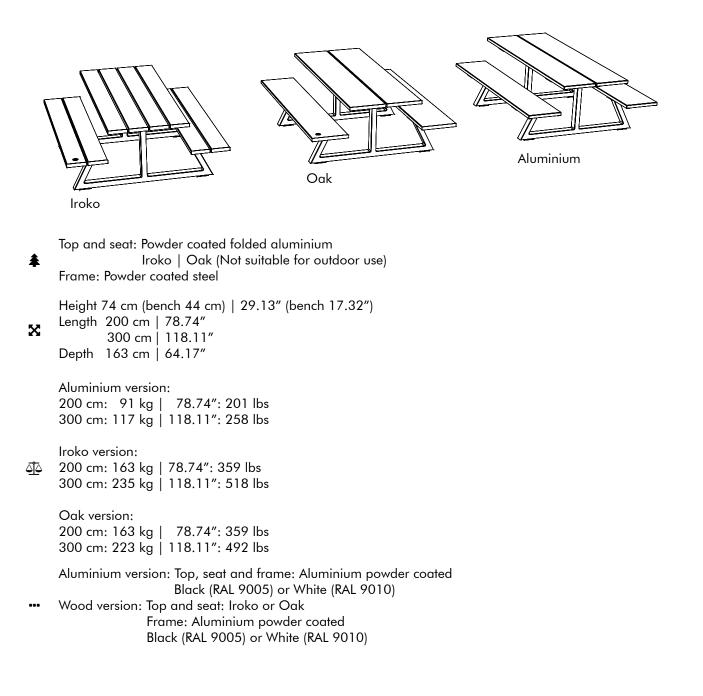
General		
•	Aluminium, Iroko, Oak	
ŧ	Top and seat: Powder coated folded aluminium or Oak or Iroko Frame: Powder coated Steel	
	Dry, Damp & Wet use	
••••	Aluminium Version: Top, seat and frame: Powder coated aluminium Black (RAL 9005) or White (RAL 9010) Wood Version: Top and seat: Iroko and Oak (Not suitable for outdoor use) Frame: Powder coated aluminium Black (RAL 9005) or White (RAL 9010)	
¢	Flat packed	

#### Content

Configurations	3
Finishes	4
Dimensions	5
Wood Disclaimer	6

## **Configurations**

### BuzziBreeze



## Finishes

Aluminium version



Black (RAL 9005)



White (RAL 9010)

Wood Version



Oak\*

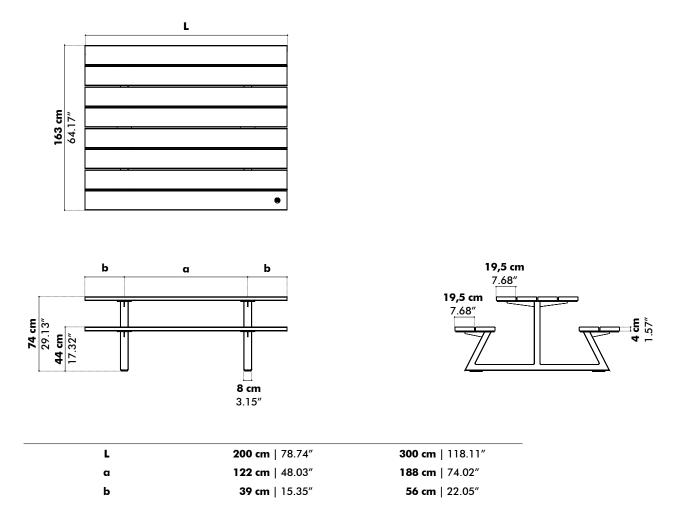


Iroko

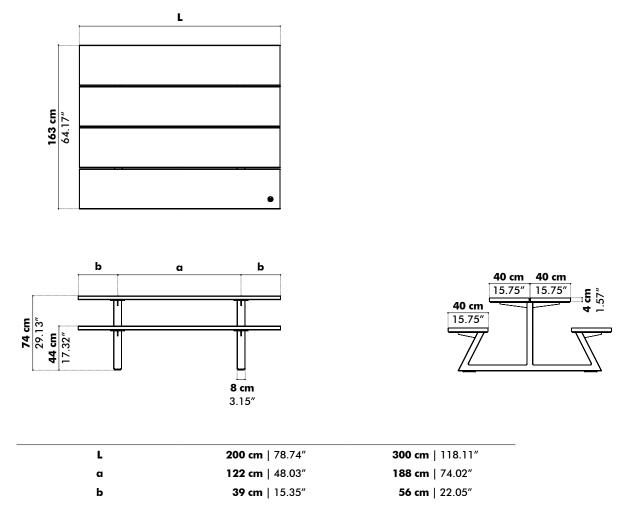
\* Not suitable for outdoor use

## Dimensions

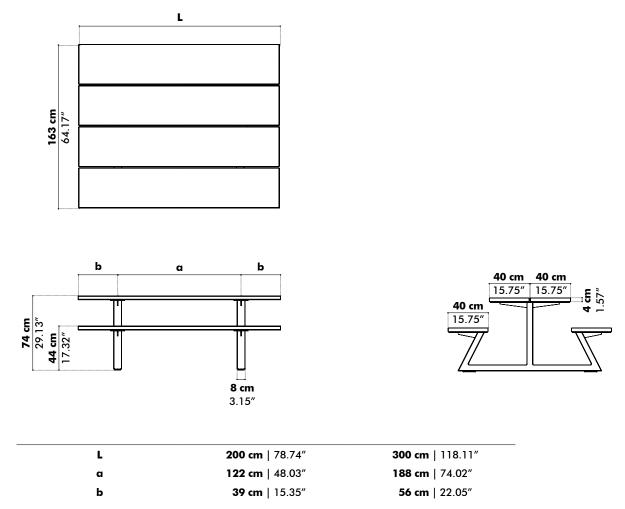
### BuzziBreeze Iroko



### BuzziBreeze Oak



### BuzziBreeze Alu



# **Wood Disclaimer**

#### Every tree is unique

Wood is a natural product and has variations. While we do our utmost to provide you with the finest and almost identical wood products, it is almost impossible to find two trees that are alike.

Following from the organic nature of wood, it develops its own character throughout the growth process, which is reflected in color, knots and structure. Every tree is unique, and therefore slight variations will appear in every piece of furniture.

#### The role of humidity

Over time, all wood products will absorb and release moisture. Consequently, humidity plays a crucial role in the right treatment of your wood products. Under dry conditions, low humidity levels, the wood shrinks and small cracks and splits can occur. On the contrary, high humidity levels will make the wood expand and restore cracks caused by dry conditions.

Please be aware, even weather changes can potentially prompt changes in wood, especially during months of high humidity levels and opposite during winter times when additional indoor heating is used, thereby making the air dryer.

Therefore, we advise to ensure a constant level of humidity through the use of humidifiers or water evaporators. Ideally, the indoor humidity levels must be between 50% and 60%.

#### Take good care of your wood products

To ensure maximum lifetime of wood products, good maintenance is key. Therefore, we would like to highlight a few measures you can take to avoid any unnecessary changes and/or damages to your products.

By placing your wood products in direct sunlight, color differences may occur over time. The same holds true for tableware that is placed on a table. Avoid placing any hot objects directly on the wood as this may cause rings to form.

As stated previously, wood is sensitive to moisture. Therefore, wipe off any excessive liquids immediately. Clean stain and veneer wood with a damp cloth, and if necessary, use an appropriate cleaning agent. Don't use any shaving or polishes that contain silicone as this may prompt permanent stains.

Remember, all types of wood are organic materials and the creation of small cracks and splints are natural consequences. Therefore, complaints that can be derived from this, will not be accepted